### WELCOME TO UNIVERSITÉ LAVAL

Information session for international students

Presented by Bureau de la vie étudiante





## **Presentation outline**

- IT tools
- Submission of legal documents
- Identity card and public transportation
- Your studies at Université Laval
- International student status and the authorization to work
- Health and hospitalization insurance
- The essentials
- Welcome activities
- Services offered to the student community



## Who to refer to?

Bureau du registraire



- Submission of legal documents
- Tuition fees
- Health and hospitalization insurance
- Obtaining official documents

https://www.reg.ulaval.ca/nous-joindre

**Faculty:** faculty's academic advisor (program director)

- Registration and course selection
- Program progression
- Analysis of academic records
- Proof of school attendance (exchange students)

<u>https://www.ulaval.ca/etudiants-</u> <u>actuels/etudes/gestion-des-etudes-en-</u> <u>facultes</u>



## Who to refer to?

- Immigration advisors: <u>https://www.bve.ulaval.ca/en/international-</u> <u>students/individual-assistance/</u>
- ULaval Immigration Web site: www.ulaval.ca/immigration
- Presentations about immigration, administrative steps, life in Quebec and your studies: <u>https://www.bve.ulaval.ca/en/international-</u> <u>students/conferences/</u>
- Sports, social and cultural activities on and off campus: <u>www.bve.ulaval.ca/servicesaccueil</u>
- BVE Web site Living in Quebec: www.bve.ulaval.ca/quebeccity



Bureau de la vie étudiante



# IT TOOLS

### Identification glossary

- **IDUL: Identifiant Unique ULaval**, it consists of a maximum of 8 characters and is generally made up of 5 letters followed by 0 to 3 digits. It is used to access many of Université Laval's IT services.
- **Password (NIP):** it is used as a password in several Université Laval systems. In particular, it is used to access monPortail.
- NI: Numéro d'identification, it consists of 9 digits and is indicated on your official documents. The NI appears on the Université Laval identity card issued at the beginning of the session.

For more information: <u>https://www.ulaval.ca/technologies-de-linformation/identifiants-et-mot-de-passe</u>



### Wireless Internet (Wi-Fi)

- All students registered at Université Laval are automatically subscribed to the **eduroam or eduroam2** wireless network.
- Access is available 24 to 48 hours after registration.
- The UL\_Visiteur\_Guest and UL\_Visiteurs\_Guest2 networks are available to everyone without a password, but the eduroam and eduroam2 wireless networks are preferable as they provide greater security.
- To **access** the wireless Internet network at Université Laval:
  - 1. Select eduroam or eduroam2 network
  - 2. Enter your IDUL@ulaval.ca
  - 3. Enter your **password** (PIN)
  - 4. If your phone requires network authentication, click on "Trust".



### monPortail



- **Digital learning environment** providing centralized access to a range of learning-related services and information.
- In particular, this platform **provides access to**:
  - $\circ$  course registration
  - important study-related messages
  - $\circ$  communication and planning tools
  - course sites (course outlines, course materials, evaluation results, assignment submission, etc.)
- Accessible with your IDUL and PIN





#### Bienvenue sur monPortail

L'environnement numérique d'études de l'**Université Laval** 

monPortail offre un accès centralisé à différents services de l'Université tels que la demande d'admission, l'inscription aux cours, les sites de cours et la commande de documents officiels.

#### Accéder à monPortail

Vous n'avez pas de compte et vous voulez déposer une demande d'admission?

Créer un compte

Aide pour la connexion



Faculty's IT service center: <u>https://www.ulaval.ca/technologies-de-linformation/centres-de-services-en-ti</u>



### ULaval email address and Capsule

- Email address **@ulaval.ca**: to be consulted regularly! The Bureau de la vie étudiante, the Registrar's Office, your program director, professors, etc., will only communicate with you at this address.
- The features of **Capsule**: this is where you'll find your transcripts and unofficial progress report. This is also where you can change your address.



## SUBMISSION OF LEGAL DOCUMENTS

### Which documents to submit?

**REGULAR STUDY PROGRAM:** you must submit your study permit and CAQ in the "Admission" "Legal documents" section of the "Studies" menu in <u>monPortail</u>.

**EXCHANGE PROGRAM:** upon arrival, you must submit your legal documents or proof of entry into Canada using the <u>designated form</u>.

- copy of passport
- if applicable:
  - o copy of entry stamp indicating arrival date
  - copy of study permit
  - $\circ$  copy of visitor record
  - if you don't have any of the above 3 documents, you must provide a copy of your airline ticket showing your arrival date, including the year.





Documents légaux	
En déposant des documents, je déclare que lesdits doc la déclaration que j'ai lue et acceptée lors du dépôt de	cuments sont exacts et conformes aux originaux, le tout suivant ma demande d'admission.
Déclaration d'études hors Canada, si requis Dès que possible	Modalités de transmission (j)
Certificat d'acceptation du Québec (CAQ) ou l'équivalent (j	Traité CAQ.pdf
Formulaire d'information sur l'assurance maladie et hospitalisation des étudiants de l'international Dès que possible	Modalités de transmission (i)
Passeport (j)	Traité copie passeport.pdf
Permis d'études	Traité PERMIS.pdf


# IDENTITY CARD AND PUBLIC TRANSPORTATION

### Université Laval's identity card



- Following your registration, an important message will be sent to monPortail inviting you to submit a photo for the production of your ULaval identity card.
- If you have problems with the photo you have submitted, please go to the Registrar's Office (Jean-Charles-Bonenfant Pavilion, Library, 2nd floor, room 2440).
- To pick up your ID card:
  - The card will be virtual
  - Once the photo has been approved (a few days), you will be able to access it via monPortail and present it on an electronic device.

### Laissez-passer universitaire (LPU) (Public transit pass)



- The LPU is your public transit card, giving you unlimited access to buses in Quebec City and Lévis, as well as to the ferry between the two cities.
- Mandatory and automatically billed to all **full-time students** (12 credits) enrolled in a **regular program**.
- Cost: \$153.56 per session
- Valid from September 1 to April 30
- Summer session: use the LPU to purchase a reducedrate pass.
- Exchange students can apply using the attestation received by e-mail.

### How to get LPU?

Regular study program

- On monPortail:
  - Following approval of your photo for the ULaval ID card, go to the Services section of monPortail and follow the steps.
- To pick up the LPU: **by mail** 7-10 business days.
- To find out the consequences of a change to part-time study on the LPU, consult the <u>dedicated page</u> on the ULaval Website.

### How to get LPU?

#### Exchange program

- Optional
- You will automatically receive an e-mail from the Registrar's Office **confirming your registration**.
- To obtain your LPU, present yourself with the attestation at the following location:
  - RTC Service Centre: 820 avenue Ernest-Gagnon, Quebec City.
  - $\circ~$  \$153.56 fees are due on site.
- For more information, visit the Website

### Nomade and Paiement RTC App

#### Application mobile



#### Caractéristiques

- Géolocalisez-vous et obtenez les arrêts/parcours à proximité.
- Consultez l'horaire en temps réel de tous les parcours.
- Localisez la position des bus et suivez leur progression en temps réel.
- Créez des itinéraires via Google Maps.
- Créez des alarmes pour être avisé du passage de votre bus.
- Soyez informé des perturbations sur le réseau en temps réel.
- Identifiez vos parcours/arrêts favoris pour personnaliser votre application.
- Recherchez les points de vente à proximité d'un lieu.
- Recherchez les stations àVélo
- Consultez le temps réel et le temps planifié de STLévis
- Réservez un véhicule Communauto.
- Accéder rapidement à l'application RTC Nomade paiement.
- Application accessible sur Android 8.0 et + et iOS 13 et +.

If you are waiting for your LPU card or its validity date (September 1), you can purchase tickets via the RTC Paiement application or at an <u>RTC point of service</u>.

### RTC\_Nomade

### RTC\_Paiement



See the Public transit section of this Web page: <u>https://www.bve.ulaval.ca/en/international-</u> <u>students/living-in-quebec-city/getting-around/</u>



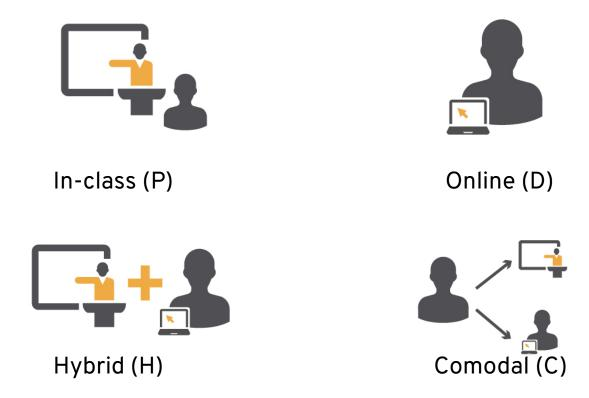
## YOUR STUDIES AT UNIVERSITÉ LAVAL

### Your first registration



- Through your faculty's academic advisor
  - o For exchange students
  - For new students in certain study programs
- Or by yourself in monPortail
- To confirm your choices, we advise you to contact your <u>faculty's academic</u> <u>advisor</u>. Université Laval works in hybrid mode (online and in person). E-mail communication is preferred.

### Teaching methods at Université Laval



← mon <b>Portail</b>	UNIVERSITÉ LAVAL		Q L
公 Tableau de bord	Cours		[
🔗 Études 🛛 —	Cours suivis Activités de perfectionnement		
Admission			
Inscription aux cours	Fondements sociopolitiques du service social SVS-1000, NRC : 83934 (sect. Z1)	Histoire et modèles d'organisation SVS-1002, NRC : 83645 (sect. A)	Identité professionnelle et déontologie SVS-1008, NRC : 83936 (sect. Z1)
Accommodement	Cours à distance Aucun site n'a été créé pour ce cours. ① Dates limites d'abandon 🎬	Cours en classe Aucun site n'a été créé pour ce cours. ① Dates limites d'abandon 🎬	Cours à distance Aucun site n'a été créé pour ce cours. ① Dates limites d'abandon 🎬
Cours	Plages horaires	Plages horaires	Plages horaires
Cheminement	François Déry Enseignant	André Fortin Enseignant	Normand Brodeur Enseignant
Appréciation de l'enseignement			
Relevé de notes	Politiques et programmes sociaux	Situations d'intervention	
Collation des grades	SVS-1001, NRC : 83641 (sect. A)	SVS-1003, NRC : 83571 (sect. A)	
듀 Enseignement +	Cours en classe Aucun site n'a été créé pour ce cours. ① Dates limites d'abandon 🇰	Cours en classe Aucun site n'a été créé pour ce cours. ① Dates limites d'abandon 🎬	
Documents officiels +	Plages horaires	Plages horaires	
🚔 Emplois et stages 🛛 +	Guy Bernard Enseignant	Stéphanie Arsenault Enseignante	
Services +			
Finances +		Michel Desrosiers Enseignant	

### Your studies

### Semester

- o 15 weeks
- o 3 sessions per year: fall, winter and summer

### • Full-time studies



- Minimum 12-credit enrolment for fall and winter sessions
- 2nd research cycle and 3rd cycle: check with your academic advisor that your research credits give you full-time status.

### Credit

- A 3-credit course = 3 hours of face-to-face or distance learning classes and 6 hours of personal work per week
- 12 credits = 36 hours of work per week (1st cycle)

### Course outline

- Objectives, evaluation methods, materials to be purchased, etc.
- Detailed explanations during the first class



### Your studies

- Fast-paced session from the first week of class
- No retake exams
- Autonomy in learning
- Be proactive!
- Contact with teaching staff



### **Pedagogical material**

- Purchase of books and lecture notes at the <u>Librairie</u> <u>Coop Zone</u>
- New or used equipment, and book resale on <u>LEXYA</u>
- Student Facebook page (used books)
- ULaval library (book borrowing)



### Plagiarism and intellectual property

Intellectual integrity is a fundamental value at Université Laval.

- Plagiarism can have serious consequences for your academic career (including exclusion from a program).
- Various training courses are available on <u>MonPortail</u> and the <u>Université Laval library Website</u> to avoid plagiarism.
- The BVE also offers you <u>a presentation</u> on this subject.

### Cumulative average

The grade point average is calculated on a total of 4.33, which is equivalent to A+. To avoid exclusion from the program, you must maintain an average over 12 credits (one session) of more than:

- 1<sup>st</sup> cycle: 2.0/4.33 (C)
- 2<sup>nd</sup> cycle: 2.67/4.33 (B-)
- 3<sup>rd</sup> cycle: based on doctoral exam

\* Please note: your program may have higher or more diversified pass requirements. These can be found on MonPortail, or in your progress report. Your academic advisor can also provide you with further information.

### Important dates

- Semester: September 1 to December 21, 2025

   Course starts: September 2
- Exam week: December 15 to 21, 2025
- Reading week: October 27 to 31, 2025
- Vacations:
  - $\circ~$  September 1: Labor Day
  - October 13: Thanksgiving
  - December 5: University day off
- Payment of tuition fees:
  - $\circ~$  Invoice available towards the end of September
  - Payment deadline: October 15





### Important dates

Course selection modification

- End of course modification period: September 9
- Withdrawal with refund: September 16 11.59 pm\*
- Withdrawal without refund: November 11 11:59 pm\*

\*Please note: When you withdraw from a course, whether with or without a refund, and your total number of credits falls below 12 for the semester, you lose full-time student status. This can have a number of consequences, including the loss of your right to work and your eligibility for certain scholarships.

<u>https://www.ulaval.ca/en/international/immigration/respecting-the-conditions-of-your-stay</u>



### Language requirements

- **French language requirement:** Certain requirements may apply if French is not your mother tongue or if you have studied in another language.
- English language requirement: Some programs require a certain level of English.

We recommend that you take <u>an English or French language test</u> at the Language School **at the start of your studies** to avoid certain possible consequences:

- Delayed graduation
- Consequences on the possible renewal of your legal status in Canada

Contact your academic advisor or consult your <u>progress report</u> to verify the language requirements of your program of study!

Language tests: <u>https://www.flsh.ulaval.ca/en/ecole-langues/language-proficiency-tests</u>

# INTERNATIONAL STUDENT STATUS AND THE AUTHORIZATION TO WORK

### International student status

Under Quebec and Canadian law, certain conditions must be met:

- You must **make your studies your principal activity** and make reasonable progress in a timely manner. Throughout your studies, you must be enrolled full-time (minimum 12 credits) in all mandatory sessions of your program of study. Validate your fulltime enrolment status with your academic advisor.
- Have **health and hospitalization insurance** for yourself and accompanying family members at all times.
- Respect the terms of the right to work.

### International student status

- Always have valid immigration documents: If your studies continue beyond the expiry date of your legal documents, or if you change your course of study, you must <u>renew</u> your documents 3 to 6 months before they expire.
- As soon as you obtain a new CAQ or study permit, send it to the Registrar's Office.
- You should make **scanned or photocopied copies of your legal documents** and keep them in a safe place. Do not carry the originals around with you.
- Inform Immigration, Refugees and Citizenship Canada of any change of educational institution.

For more information: <u>https://www.ulaval.ca/en/international/immigration/respecting-the-conditions-of-your-stay</u>

### Authorization to work

- Upon arrival, the right to work begins on the **first day of the session**
- Make sure your study permit indicates that you are authorized to work in Canada.
- If you meet all the conditions, you can work on campus. You can also work up to 24 hours a week off-campus, with no time limit on school vacations.
- If you withdraw from a course during the semester and are no longer a full-time student (less than 12 credits), you must **stop working immediately**.

### Please note:

To carry out one or more internships as part of your program of study at Université Laval, you must be in possession of <u>an internship-coop work</u> <u>permit</u>. The permit is free of charge.



For more information on the right to work:

Visit our Website <u>Working during your studies</u>

• Join the conference <u>Study permit holders:</u> <u>legal obligations and authorizations to work</u>

• For exchange students, if you wish to work after your exchange, attend the conference <u>Working or doing an internship in Canada</u> <u>after your student exchange program</u>

# HEALTH AND HOSPITALIZATION INSURANCE

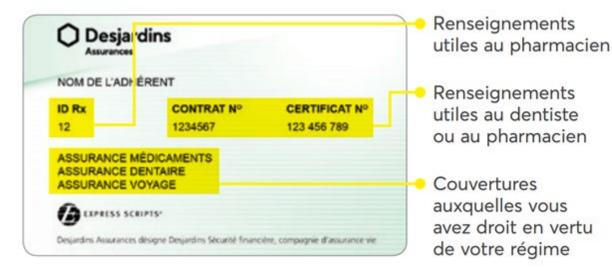
#### **Desjardins Insurance**

- Mandatory and automatic membership. Some exemptions possible (e.g. RAMQ).
- Coverage effective upon arrival, no earlier than August 15.
- Billing: Automatic with registration.
- **Price:** \$1068 for the year / \$356 per session.
- **Membership card**: Contract and certificate number sent by e-mail by the registrar's office.

### **Desjardins Insurance**

Membership or payment card: must be <u>downloaded</u> with the information provided by the Registrar's Office.

Secured Website: <u>https://www.desjardinslifeinsurance.com/en</u> and the <u>Immigration ULaval Website</u>



#### Régie de l'assurance maladie du Québec (RAMQ)

For citizens of countries that have signed a **reciprocal agreement** with Quebec:

- Belgium, Denmark, Finland, France, Greece, Luxembourg, Norway, Portugal, Romania, Serbia and Sweden.
- **Please refer to the <u>Steps to take</u>** on the Registrar's Office Immigration Website and follow the steps.
- Do NOT go to the RAMQ offices, registration is done <u>online</u>.
- Send proof of eligibility to the Registrar's Office **by e-mail** at <u>assurances@reg.ulaval.ca</u>

# Complementary insurance: Alliance pour la santé étudiante au Québec (ASÉQ)

- Complementary insurance offered by your student associations:
  - CADEUL: 1<sup>st</sup> cycle students
  - AELIES: 2<sup>nd</sup> and 3<sup>rd</sup> cycle students
- Health and dental insurance available
- Please note that these insurances are relevant but not mandatory. Withdrawal possible between September 15 and October 15.
- See insurance coverage and enrolment criteria here: <u>https://www.aseq.ca/</u>
- To help you make an informed choice about whether or not to keep this insurance, consult our "<u>Coverage at a glance</u>" section and assess your needs.

### Health insurance for family members



You **MUST insure** any family members accompanying you to Quebec

Visit our Website for more information on private health insurance: <u>https://www.bve.ulaval.ca/en/international-students/living-in-quebec-city/private-healthcare/</u>



<u>Cette photo</u> par Auteur inconnu est soumise à la licence <u>CC BY-NC-ND</u>

# THE ESSENTIALS

### Social insurance number (SIN)

• A <u>Social Insurance Number (SIN)</u> obtained from Service Canada is required to **work**.

\*Please note: Your SIN is confidential!

- You can apply for your SIN <u>online</u>. The process is easy, free and fast.
- Service Canada will be on campus August 28, 29 and September 2 to help you apply online and answer any questions you may have.
- For more information on the SIN: <u>https://www.ulaval.ca/en/international/immigration/working-in-</u> <u>canada/getting-a-social-insurance-number-sin</u>

## Opening your bank account



# Directory of banking institutions

Consult the "Main financial institutions" and "Bank account" sections of our Website to find the banking package that's right for you.

https://www.bve.ulaval.ca/en/int ernational-students/living-inquebec-city/managing-yourmoney/ Opening a bank account on campus and in the surrounding area

- Caisse Desjardins on campus
- ➢ RBC
- National Bank
- ➢ CIBC
- ≻ BMO
- Scotia Bank

#### Mobile, residential Internet and television

- Before you go into the store to select a package, take a look at our package page to learn about the different services and select the one that's right for you.
- Some are much cheaper than others but may offer fewer services! (Fizz, Exbox, etc).

#### Website:

https://www.bve.ulaval.ca/en /internationalstudents/living-in-quebeccity/telephone-internet-andcable-services/

# WELCOME ACTIVITIES

### Welcoming Team

#### Our team can help you with:

- Understanding how monPortail works
- Connecting to the various IT tools and Wifi
- Understanding how courses work
- Directing you to resources that can help you
- Helping you with all the formalities involved in your first days in Quebec
- Registering for BVE activities, conferences and buddy programs.



#### Service hours

•from August 25 to 29, 8:30 am to 4:30 pm •from August 30 to September 1, 10 am to 3 pm

\*\*\* Our team will also be on hand to inform and support you during the Rentrée Ulaval! Come and meet us under the big tent, on a trottinette or near the De Koninck and Bonenfant pavilions! \*\*\*

### **Activities offered**

- Sports:
- Soccer (football)
- o Beach Volleyball
- o Ultimate Frisbee



- Social:
  - o Quebec Cinema Night
  - Happy hour
  - Candlelight evening and storytelling
  - o Pizza and board games
  - Winter rally on campus
  - o Archery tournament

### Workshops and presentations

#### Administrative steps to be aware of:

- <u>Obtaining a Social Insurance</u> <u>Number (SIN)</u>
- <u>Study permit holders: legal</u> obligations and authorizations to work
- <u>Working or doing an internship in</u> <u>Canada after your student</u> <u>exchange program</u>

#### Studying at Université Laval:

- Plagiarism (Université Laval standards)
- <u>Successful studies in a digital</u> <u>environment</u>
- <u>Getting involved in student associations</u>

#### Living in Québec:

- Insurance and health services in Québec
- <u>Things to do in Québec City and an</u> <u>introduction to Québec culture</u>
- Discounts and bargains
- <u>Parent-Student presentation: Health Care,</u> <u>Perinatal, and ULaval Parent Services</u>

#### Buddy program



If you register for the program, your buddy will be available at the beginning of the session to help you settle in and familiarize yourself with the campus and Quebec City.

#### Register NOW!

## **Discover Québec activities**

By taking part in our Québec Discovery activities, you'll discover Québec and Québec culture in the company of Université Laval students from around the world and from Québec itself.





### Safety first!

Our conference <u>Things to do in Quebec City</u> <u>and introduction to Quebec culture</u> will introduce you to several activities you won't want to miss during your stay!

When you're out in nature near water or swimming pools, be sure to read the safety instructions beforehand.

Further information: Société de sauvetage



# SERVICES OFFERED TO THE STUDENT COMMUNITY

#### Newsletter for international students

- All our activities just one click away!
- Information about immigration
- Important reminders for your studies!
- Sent to 2 times a month at your @ulaval.ca address



Infolettre des activités et services à la communauté étudiante de l'international

#### «How are you doing?» Project

- A project for your well-being
- An individual response to your needs
- Personalized support
- A successful integration!



#### **Other services**

- <u>Bureau des bourses et de l'aide financière</u> (BBAF)
- <u>Service du développement professionnel</u>
- <u>CADEUL</u> (Association for first cycle students (undergraduate))
- <u>ASEQ</u> (Complementary insurance)
- Medical clinic
- <u>Centre d'aide aux étudiants</u> (CAE) and faculty outreach workers
- <u>Kiosque Le Point (at the main entrance of the AlphonseDesjardins pavilion)</u>
- <u>AELIÉS</u> (Student association for second cycle (master, DESS) and third cycle (PHD))
- Bibliothèque de l'Université Laval and Bureau du registraire
- <u>Pavillon de l'Éducation physique et des sports</u> (PEPS)

#### **Emergency services**

- Emergencies on campus: 555 (or red telephones)
- Emergencies off campus: <u>911</u>

#### Off-campus health services

- Info-Santé/Info-Social : 811
- Off-campus medical clinics and hospitals

For the complete list of health resources: <u>https://www.bve.ulaval.ca/en/international-students/living-in-quebec-</u> <u>city/health-care/</u>

# Thank you!

Bureau de la vie étudiante